

Version 5.1



EASEE-gas/Edig@s Workgroup Document version: 2

9

6

7 8

11 COPYRIGHT & LIABILITY

The Edig@s Workgroup disclaims and excludes, and any user of the Edig@s Workgroup Implementation 12 Guidelines acknowledges and agrees to the Edig@s Workgroup disclaimer of, any and all warranties, 13 14 conditions or representations, express or implied, oral or written, with respect to the quidelines or any part thereof, including any and all implied warranties or conditions of title, non-infringement, 15 16 merchantability, or fitness or suitability for any particular purpose (whether or not the Edig@s Workgroup knows, has reason to know, has been advised, or is otherwise in fact aware of any such purpose), 17 whether alleged to arise by law, by reason of custom or usage in the trade, or by course of dealing. Each 18 19 user of the guidelines also agrees that under no circumstances will the Edig@s Workgroup be liable for 20 any special, incidental, exemplary, punitive or consequential damages arising out of any use of, or errors 21 or omissions in, the guidelines.

22	TABLE OF CONTENTS	
23	1 REFERENCES	4
24	2 GENERAL OVERVIEW	4
25	3 THE ACKNOWLEDGEMENT PROCESS	4
26	3.1 Functional definition	4
27	3.1.1 Technical acknowledgement	
28	3.1.2 Application acknowledgement	
29	3.2 General acknowledgement workflow.	
30	3.3 Contextual model for the Acknowledgement Document (ACKNOW)	
31	3.3.1 Information model structure	
32	3.3.2 Information model description	
33	3.3.3 Rules governing the Acknowledgement document class	
34	3.3.4 Rules governing the Rejection Connection Point class	
35	3.3.5 Rules governing the Reason class	
36	4 PUBLICATION PROCESS	14
37	4.1 Functional definition	
38	4.2 General Publication workflow.	
39	4.3 Contextual model for the Publication Document (PUBLIC)	
40	4.3.1 Information model structure	
41	4.3.2 Information model description	
42	4.3.3 Rules governing the Publication Document class	
43	4.3.4 Rules governing the Connection Point class	
44	4.3.5 Rules governing the Characteristic class	
45	4.3.6 Rules governing the Period class	
46	4.3.7 Reason class	
47	5 WEATHER FORCAST AND REALISATION PROCESS	
48	5.1 Functional definition	
49	5.2 General weather information workflow.	
50	5.3 Contextual model for the Weather Document (WETHER)	
51	5.3.1 Information model structure	
52	5.3.2 Information model description	
53	 5.3.3 Rules governing the weather document class 5.3.4 Rules governing the Weather Station Resource Object class 	
54 55	5.3.4Rules governing the Weather Station Resource Object class5.3.5Rules governing the Period class	
55 56	5.3.6 Rules governing the Quantity class	
50 57	5.3.7 Reason class	
58	6 DOCUMENT CHANGE LOG	
59	TABLE OF FIGURES	-
60	Figure 1: General Acknowledgement workflow	
61 62	Figure 2: Acknowledgement Document contextual model	
62 63	Figure 3: Acknowledgement Document information model Figure 4: General Publication workflow	
63 64	Figure 4: General Publication workflow Figure 5: Publication Document contextual model	
64 65	Figure 5: Publication Document contextual model Figure 6: Publication Document information model	
65 66	Figure 6: Publication Document information model Figure 7: weather information workflow	
67	Figure 8: Weather Document contextual model	
68	Figure 9: Weather Document information model	
69		/

70 1 REFERENCES

The content of the ACKNOW, PUBLIC and WETHER messages are based on the definition of terms and 71 codes as agreed by the Edig@s Workgroup. 72

It is strongly recommended to read the Introduction to the Edig@s MIG before implementing 73 this process since it contains a number of general rules that are applicable for all the Edig@s 74 75 messages.

GENERAL OVERVIEW 76 2

77 The objective of this quide is to define the generic service processes that can be used anywhere within the Edig@s environment. The following service processes have been defined: 78

- 79 The acknowledgement process.
- 80 The publication process. 81
 - The weather forecast and results process. •

82 3 THE ACKNOWLEDGEMENT PROCESS

FUNCTIONAL DEFINITION 3.1 83

The Acknowledgement document fits into a general Edig@s acknowledgement process and is divided into 84 two categories: 85

86 3.1.1 **TECHNICAL ACKNOWLEDGEMENT**

A technical acknowledgement occurs when an XML document is received that cannot be correctly 87 processed for submission to the application. Such an error could occur for example whenever the XML 88 89 parser cannot correctly parse the incoming document. Other instances could be the incapacity to 90 correctly identify the sender of the document in relation to the process requested.

91 In such a case a technical acknowledgement can be sent to the document sender providing the 92 information that the XML document in question cannot be correctly processed by the system.

APPLICATION ACKNOWLEDGEMENT 93 3.1.2

100

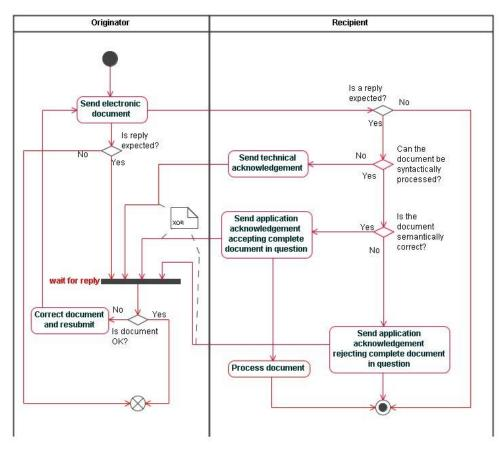
101

94 Whenever it is necessary to send a response that can provide additional information to the sender and in 95 order to implement effective data exchange the following procedure should be applied upon reception of a document to verify at the application level that it contains no faults that could prevent correct 96 97 processina:

- 98 •A document that is valid after this verification shall necessitate the generation of an 99 Acknowledgement document accepting in its entirety the document in question.
 - •A document that has an error in it shall necessitate the generation of an Acknowledgement document that can completely or partially reject the document in question.

102 This acknowledgment sequence will not be described systematically in the information flows, but it shall 103 be flagged as an integral part of each transmission wherever it is required.

104 **3.2 GENERAL ACKNOWLEDGEMENT WORKFLOW.**



105 106

FIGURE 1: GENERAL ACKNOWLEDGEMENT WORKFLOW

107 The Acknowledgement document shall be used in conjunction with the transmission of electronic 108 documents defined in the EDIGAS process Information flow diagrams as required for a technical or 109 application acknowledgement.

110 In specific processes it may be considered that an acknowledgement is not required.

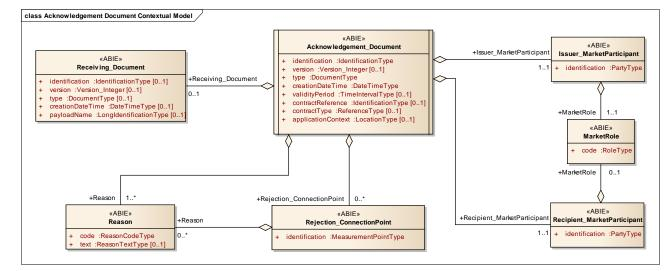
For example, typically one could consider that the exchange of a NOMINT between a Shipper and a System Operator requires an acknowledgement in order to avoid reclamations from the Shipper if the NOMINT had not been received.

Alternatively in the case of a NOMRES between a System Operator and a Shipper an acknowledgement might not be required since this could hold up processing on the System Operators side waiting for the acknowledgement event that provides no additional processing information. On the Shipper's side no further action can be taken if there is a disagreement with the NOMRES content. In addition if the

Shipper does not receive the NOMRES an immediate alarm will be set off querying why the message had not been received.

- 120 In general entities of the same business level may require an acknowledgement when exchanging 121 information.
- However entities of different business levels will generally require an acknowledgement of information sent from the lower level to the higher level whereas it may not be necessary when something is sent from the higher level to the lower level.
- Not to transmit an acknowledgement when it supplies no new information provides a means of preventing a system waiting for something which will not in the end be processed.
- 128 The ACKNOW message may be generated in two contexts:
- 129> At the system level when a technical incident prevents it from being processed by an
application.
- 131> At the application level where it should be generated by the application software and NOT by132EDI-translator software. In this context it must mention the parties as stated in the message133that is being acknowledged.

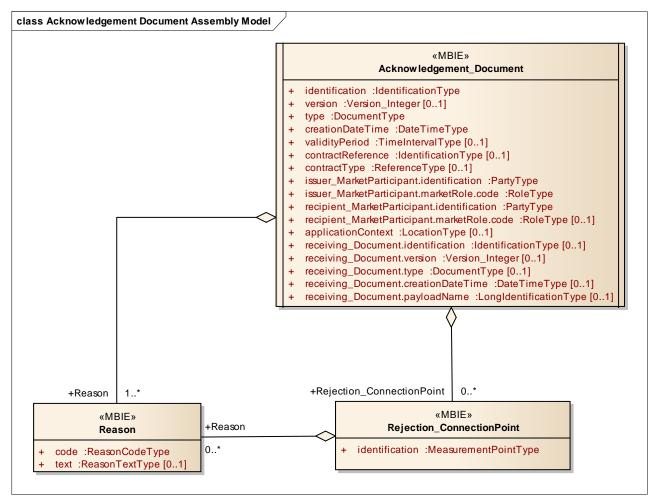
1343.3CONTEXTUAL MODEL FOR THE ACKNOWLEDGEMENT DOCUMENT135(ACKNOW)





137 FIGURE 2: ACKNOWLEDGEMENT DOCUMENT CONTEXTUAL MODEL

138 **3.3.1 INFORMATION MODEL STRUCTURE**



139

140

FIGURE 3: ACKNOWLEDGEMENT DOCUMENT INFORMATION MODEL

141 3.3.2 INFORMATION MODEL DESCRIPTION

142 3.3.3 RULES GOVERNING THE ACKNOWLEDGEMENT DOCUMENT CLASS

- 143 A document is uniquely identified by:
- The identification of the document
- The issuer identification
- The identification of the version.
- 147 3.3.3.1 IDENTIFICATION

ACTION	DESCRIPTION
Definition of element	Identification of the document describing the Acknowledgement Document.
Description	An Acknowledgement Document must have a unique identification assigned by the issuer of the document to be sent to a recipient for a given validity period. The issuer must guarantee that this identification is unique over time.
Size	The identification of an Acknowledgement Document may not exceed 35 alphanumeric characters.
Applicability	This information is mandatory.
Dependence requirements	None.
VERSION	

148 **3.3.3.1**

ACTION	DESCRIPTION
Definition of element	Version of the document being sent.
Description	The document version is used to identify a given version of an Acknowledgement Document. The first version number for a given document identification shall normally be 1. The document version number must be incremented for each retransmission of a document that contains changes to the previous version. The receiving system shall only accept a document with a version number which is greater than the previous version number of the same document.
Size	A version number may not exceed 3 numeric characters.
Applicability	This information is dependent.
Dependence requirements	This depends on local market rules.
3.3.3.2 TYPE	

149

ACTION	DESCRIPTION
Definition of element	The type of the document being sent.
Description	This identifies the type of Acknowledgement Document that is being sent.
	The following type of Acknowledgement Document is permitted:
	294 = Application error and acknowledgement. Message used by an application to acknowledge reception of a message and/or to report any errors.
	(Reference Edig@s DocumentType code list).
Size	A type may not exceed 3 alphanumeric characters.
Applicability	This information is mandatory.
Dependence requirements	None.

150 **3.3.3.3 CREATIONDATETIME**

ACTION	DESCRIPTION
Definition of element	Date and time of the creation of the document.
Description	The date and time that the document was prepared for
	transmission by the application of the issuer.
Size	Refer to section 1.2 of the Edig@s General Guidelines for
	information on the attribute structure.
Applicability	This information is mandatory.
Dependence requirements	None.
3.3.3.4 VALIDITYPERIOD	

151

ACTION	DESCRIPTION
Definition of element	The start and end date and time of the period of validity covered in the document.
Description	This information provides the start and end date and time of the period of validity of the document.
Size	Refer to section 1.2 of the Edig@s General Guidelines for information on the attribute structure.
Applicability	This information is dependent.
Dependence requirements	This information is provided where the document being reported has a validity period.

152

153

3.3.3.5 CONTRACTREFERENCE

ACTION	DESCRIPTION
Definition of element	Identification of the contract reference that governs the document contents.
Description	The contract reference identifies the contract under which the conditions of the content and transmission of the document have been agreed.
Size	The maximum length of the contract reference identification is 35 alphanumeric characters.
Applicability	This information is dependent.
Dependence requirements	This information is provided where the document being reported has a contract reference.

3.3.3.6 CONTRACTTYPE

ACTION	DESCRIPTION
Definition of element	Identification of the type of contract covering the document.
Description	The contract type identifies the nature of the contract defined in the document.
	Refer to the Edigas ReferenceType codelist for the list of valid codes.
Size	The maximum length of the contract type is 3 alphanumeric characters.
Applicability	This information is dependent.
Dependence requirements	This information is provided where the document being
	reported has a contract type.

154 3.3.3.7 ISSUER_MARKETPARTICIPANT.IDENTIFICATION – CODINGSCHEME

ACTION	DESCRIPTION
Definition of element	Identification of the party who issued the acknowledgement.
Description	The issuer of the document is identified by a unique coded identification.
	The codification scheme used for the coded identification is indicated by the coding scheme attribute and shall indicate the code "305" for an EIC code.
Size	The maximum length of an issuer's identification is 16 alphanumeric characters.
	The maximum length of the coding scheme code is 3 alphanumeric characters.
Applicability	Both the identification and the coding scheme are mandatory.
Dependence requirements	None.

155 3.3.3.8 ISSUER_MARKETPARTICIPANT.MARKETROLE.CODE

ACTION	DESCRIPTION
Definition of element	Identification of the role that the party who has issued the
	document is playing.
Description	The role being played by the issuer of the document for this transmission. This should be the same role as identified in the receiving document. Refer to the Edig@s RoleType codelist for valid codes.
Size	The maximum length of this information is 3 alphanumeric
	characters.
Applicability	This information is mandatory.
Dependence requirements	None.

156 3.3.3.9 RECIPIENT_MARKETPARTICIPANT.IDENTIFICATION – CODINGSCHEME

ACTION	DESCRIPTION
Definition of element	Identification of the party who has issued the document that is being acknowledged.
Description	The issuer of the document being acknowledged is identified by a unique coded identification. The codification scheme used for the coded identification is indicated by the coding scheme attribute and shall indicate the code "305" for an EIC code.
Size	The maximum length of an original issuer's identification is 16 alphanumeric characters. The maximum length of the coding scheme code is 3 alphanumeric characters.
Applicability	Both the identification and the coding scheme are mandatory.
Dependence requirements	None.

157 3.3.3.10RECIPIENT_MARKETPARTICIPANT.MARKETROLE.CODE

ACTION	DESCRIPTION
Definition of element	Identification of the role that the party who has issued the document being acknowledged is playing.
Description	The role being played by the issuer of the document for this transmission. This should be the same role as identified in the receiving document. Refer to the Edig@s RoleType codelist for valid codes.
Size	The maximum length of this information is 3 alphanumeric characters.
Applicability	This information is dependent.
Dependence requirements	The market role is to be provided if it is known. Generally it is not available if the payload cannot be read.

158 **3.3.3.11**

APPLICATIONCONTEXT – CODINGSCHEME

ACTION	DESCRIPTION
Definition of element	The identification of a particular context that is significant to
	the recipient.
Description	The application context is used to identify a particular context
	(location, application, etc.) that is relevant to the recipient of
	the document.
	The codification scheme used for the coded identification is
	indicated by the coding scheme attribute and shall indicate the
	code "305" for an EIC code.
Size	The maximum length of an application context's identification is
	16 alphanumeric characters.
	The maximum length of the coding scheme code is 3
	alphanumeric characters.
Applicability	This information is dependent.
Dependence requirements	The information is only provided when there is bi lateral
	agreement between the parties.

159 3.3.3.12RECEIVING_DOCUMENT.IDENTIFICATION

ACTION	DESCRIPTION
Definition of element	Unique identification of the document being acknowledged
Description	This provides the identification of the original message being acknowledged.
Size	The identification of a Document may not exceed 35 alphanumeric characters.
Applicability	This information is dependent.
Dependence requirements	The information is only provided if the document can be successfully interpreted. Otherwise the payload identification shall be used to identify the exchange.

160 **3.3.3.13RECEIVING_DOCUMENT.TYPE**

ACTION	DESCRIPTION
Definition of element	Identification of the type of document being received.
Description	This provides the identification of the type of document being acknowledged. This corresponds to the code used by Edigas to identify a type of document
Size	The maximum length of this information is 3 alphanumeric characters.
Applicability	This information is dependent.
Dependence requirements	The information is only provided if the document can be successfully interpreted. Otherwise the payload identification shall be used to identify the exchange.

161 3.3.3.14 RECEIVING_DOCUMENT.VERSION

ACTION	DESCRIPTION
Definition of element	Version of the document being acknowledged.
Description	The version of the receiving document is provided if the
	document being acknowledged has a version.
Size	A version number may not exceed 3 numeric characters.
Applicability	This information is dependent.
Dependence requirements	The information is only provided if the document can be successfully interpreted and has a version attribute. If there is no receiving document identification there shall be no receiving document version.

162 **3.3.3.15**RECEIVING_DOCUMENT.CREATIONDATETIME

ACTION	DESCRIPTION
Definition of element	The date and time of the creation of the original message.
Description	The date and time of the creation of the original message being acknowledged.
Size	Refer to section 1.2 of the Edig@s General Guidelines for information on the attribute structure.
Applicability	This information is dependent.
Dependence requirements	The information is only provided if the document can be successfully interpreted. Otherwise the payload identification shall be used to identify the exchange.

163 3.3.3.16RECEIVING_DOCUMENT.PAYLOADNAME

ACTION	DESCRIPTION
Definition of element	The identification of the payload object used to transmit the
	document.
Description	This provides the identification of the payload object, such as a
	file name, that has been used to transmit the document.
Size	The maximum length of the name is 150 alphanumeric
	characters.
Applicability	The name is dependent.
Dependence requirements	This identification is only provided if the document cannot be
	successfully interpreted.
	The attributes receiving document identification, receiving
	document type and receiving document date time shall not be
	provided.

164 3.3.4 RULES GOVERNING THE REJECTION CONNECTION POINT CLASS

165 If a specific connection point is being rejected this class shall be used to identify it. It is generally the

166 case if the original document is only partially rejected.

167 **3.3.4.1 IDENTIFICATION – CODINGSCHEME**

ACTION	DESCRIPTION
Definition of element	The identification of a connection point.
Description	The identification of a connection point whose information is being rejected within a document. The codification scheme used for the coded identification is indicated by the coding scheme attribute and shall indicate the code "305" for an EIC code or the code "ZSO" for a System Operator code.
Size	The maximum length of the connection point identification is 16 alphanumeric characters. The maximum length of the coding scheme is 3 alphanumeric characters.
Applicability	Both the connection point identification and the coding scheme are dependent.
Dependence requirements	This is only used whenever a specific connection point is being rejected in a document.

168 3.3.5 RULES GOVERNING THE REASON CLASS

169 The Reason class shall provide any coded or textual information that is necessary to completely describe

- the conditions of the acknowledgement. It may provide additional information at the connection point
- 171 level describing any eventual amendment or rejection.
- 172 3.3.5.1 CODE

ACTION	DESCRIPTION
Definition of element	A code providing the conditions of the acknowledgement.
Description	The reason code provides the conditions of the acknowledgement as well as at the connection point level the reason for any eventual amendments or rejections. As many reason elements as necessary may be used.
	Refer to the Edigas ReasonCodeType codelist for the list of valid codes.
Size	The maximum length of this information is 3 alphanumeric characters.
Applicability	This information is mandatory at the header level and dependent at the connection point level.
Dependence requirements	None at the header level. It may provide additional information at the Cconnection point Level describing an eventual amendment or rejection.

173 **3.3.5.2 TEXT**

ACTION	DESCRIPTION
Definition of element	Textual explanation of the reason code.
Description	If the code does not provide all the information to clearly
	identify the justification of an eventual amendment or a
	rejection then the textual information may be provided.
Size	The maximum length of this information is 512
	alphanumeric characters.
Applicability	This information is dependent.
Dependence requirements	Used only if the reason code is insufficient to identify an
	amendment or an error.

174

175 **4 PUBLICATION PROCESS**

- A Publication Document can enable the transmission of basic information that is normally not included in the day to day messages. It is aggregated per connection point and could, for example, be one of the
- 178 following: 179 • Tr
 - Transmission of GCV values;
- 180 Transmission of pricing information;
- Transmission of capacity information;
- Transmission of the water dewpoint;
- Transmission of dumping information;
- 184 Etc..

193

194

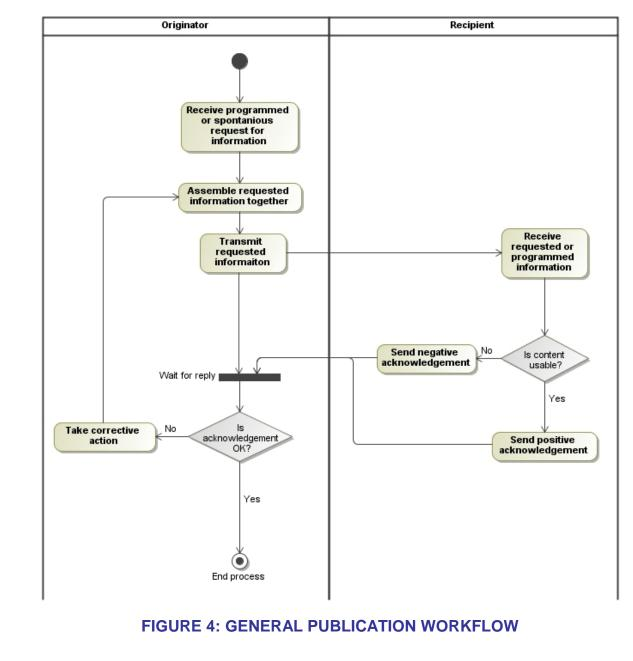
185 Generally it concerns public information or data that are identical to all parties belonging to the same 186 recipient's role.

187 4.1 FUNCTIONAL DEFINITION

188 The Publication Document is a general Edig@s message that can be used over several processes. It is an 189 aggregation of information related to a connection point or an area (where an area is a virtual connection 190 point managed by a single System Operator on input and on output).

191 The reporting is on a per characteristic basis.

192 4.2 GENERAL PUBLICATION WORKFLOW.



- 195 The Publication Document may be used to provide information to a market participant that is normally 196 not provided in the general day to day messages.
- 197 The information that is required may be agreed for systematic periodic transmission or on a one off basis.

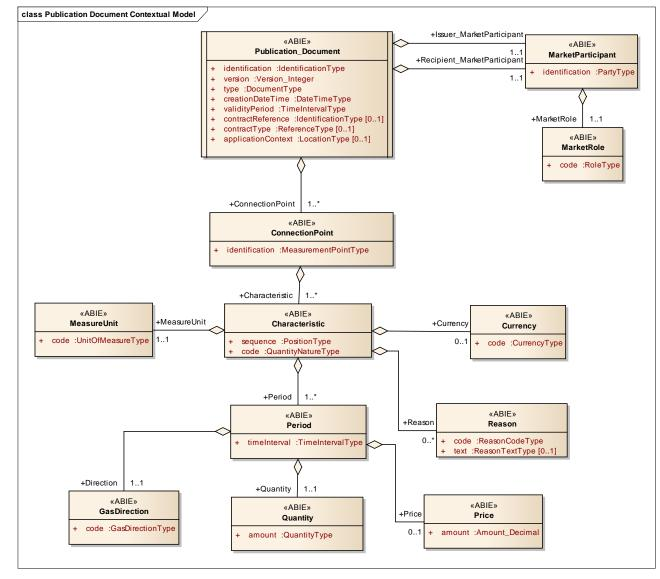
198 The Originator of the information, based on previous agreement, will assemble the required information 199 together in a Publication Document. The information is assembled at the Connection Point level and the 200 characteristics requested.

201 Once assembled, the Publication document is transmitter to the Recipient.

202 On reception the Recipient verifies if the information in the document is usable and if it is transmits a 203 positive acknowledgement to the Originator. This terminates the publication process.

- 204 If the information cannot be used the recipient transmits a negative acknowledgement to the Originator.
- 205 The Originator resolves the inconsistencies and retransmits the Publication Document to the Recipient.

206 4.3 CONTEXTUAL MODEL FOR THE PUBLICATION DOCUMENT (PUBLIC)

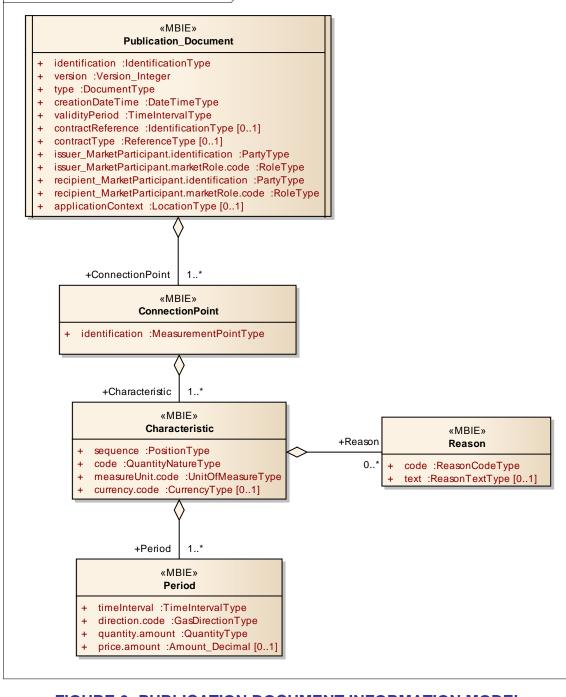


207

208 FIGURE 5: PUBLICATION DOCUMENT CONTEXTUAL MODEL

209 4.3.1 INFORMATION MODEL STRUCTURE

class Publication Document Assembly Model /



210 211

FIGURE 6: PUBLICATION DOCUMENT INFORMATION MODEL

212 4.3.2 INFORMATION MODEL DESCRIPTION

213 4.3.3 RULES GOVERNING THE PUBLICATION DOCUMENT CLASS

- A document is uniquely identified by:
- The identification of the document
- The issuer identification
- The identification of the version.
- 218 4.3.3.1 IDENTIFICATION

ACTION	DESCRIPTION
Definition of element	Identification of the document describing the Publication Document.
Description	A Publication Document must have a unique identification assigned by the initiator of the document to be sent to a recipient for a given validity period. The issuer must guarantee that this identification is unique over time.
Size	The identification of a Publication Document may not exceed 35 alphanumeric characters.
Applicability	This information is mandatory.
Dependence requirements	None.
VERSION	

4.3.3.2

ACTION	DESCRIPTION
Definition of element	Version of the document being sent.
Description	The document version is used to identify a given version of a Publication Document. The first version number for a given document identification shall normally be 1. The document version number must be incremented for each retransmission of a document that contains changes to the previous version. The receiving system shall only accept a document with a version number which is greater than the previous version number of the same document.
Size	A version number may not exceed 3 numeric characters.
Applicability	This information is dependent.
Dependence requirements	This depends on local market rules.

220

4.3.3.3 TYPE

ACTION	DESCRIPTION
Definition of element	The type of the document being sent.
Description	This identifies the type of Publication Document that is being sent.
	The following types of Publication Document are permitted: AMM = Publication Document. (Reference Edig@s DocumentType code list).
Size	A type may not exceed 3 alphanumeric characters.
Applicability	This information is mandatory.
Dependence requirements	None.

221 4.3.3.4 CREATIONDATETIME

ACTION	DESCRIPTION
Definition of element	Date and time of the creation of the document.
Description	The date and time that the document was prepared for transmission by the application of the initiator.
Size	Refer to section 1.2 of the Edig@s General Guidelines for information on the attribute structure.
Applicability	This information is mandatory.
Dependence requirements	None.

222

4.3.3.5 VALIDITYPERIOD

ACTION	DESCRIPTION
Definition of element	The start and end date and time of the period of validity covered in the document.
	
Description	This information provides the start and end date and time of the period of validity of the document.
Size	Refer to section 1.2 of the Edig@s General Guidelines for
	information on the attribute structure.
Applicability	This information is dependent.
Dependence requirements	This information is provided where the document being
	reported has a validity period.

223

224

4.3.3.6 CONTRACTREFERENCE

ACTION	DESCRIPTION
Definition of element	Identification of the contract reference that governs the
	document contents.
Description	The contract reference identifies the contract under which the conditions of the content and transmission of the document have been agreed.
Size	The maximum length of the contract reference identification is 35 alphanumeric characters.
Applicability	This information is dependent.
Dependence requirements	This information is provided where a contract reference exists
	for the publication.

4.3.3.7 CONTRACTTYPE

ACTION	DESCRIPTION
Definition of element	Identification of the type of contract covering the document.
Description	The contract type identifies the nature of the contract defined in the document.
	Refer to the Edigas ReferenceType codelist for the list of valid codes.
Size	The maximum length of the contract type is 3 alphanumeric characters.
Applicability	This information is dependent.
Dependence requirements	This information is provided where a contract reference exists for the publication.

225 4.3.3.8 ISSUER_MARKETPARTICIPANT.IDENTIFICATION – CODINGSCHEME

ACTION	DESCRIPTION
Definition of element	Identification of the party who issued the Publication
	Document.
Description	The issuer of the document is identified by a unique coded identification.
	The codification scheme used for the coded identification is
	indicated by the coding scheme attribute and shall indicate the
	code "305" for an EIC code.
Size	The maximum length of a issuer's identification is 16
	alphanumeric characters.
	The maximum length of the coding scheme code is 3
	alphanumeric characters.
Applicability	Both the identification and the coding scheme are mandatory.
Dependence requirements	None.

226 4.3.3.9 ISSUER_MARKETPARTICIPANT.MARKETROLE.CODE

ACTION	DESCRIPTION
Definition of element	Identification of the role that the party that is issuing the document is playing.
Description	The role being played by the issuer of the document for this transmission. The following roles are permitted: ZSO = System Operator ZUF = Capacity Platform Responsible (Reference Edig@s RoleType code list).
Size	The maximum length of this information is 3 alphanumeric characters.
Applicability	This information is mandatory.
Dependence requirements	None

227 4.3.3.10RECIPIENT_MARKETPARTICIPANT.IDENTIFICATION – CODINGSCHEME

ACTION	DESCRIPTION
Definition of element	Identification of the party receiving the Publication Document
Description	The party receiving the Publication Document is identified by a unique coded identification. The codification scheme used for the coded identification is indicated by the coding scheme attribute and shall indicate the
	code "305" for an EIC code.
Size	The maximum length of a recipient's identification is 16 alphanumeric characters.
	The maximum length of the coding scheme code is 3 alphanumeric characters.
Applicability	Both the identification and the coding scheme are mandatory.
Dependence requirements	

4.3.3.11RECIPIENT_MARKETPARTICIPANT.MARKETROLE.CODE

ACTION	DESCRIPTION
Definition of element	Identification of the role that the recipient is playing.
Description	The role being played by the recipient for this transmission. The following roles are permitted: ZSO= System Operator ZSH = Shipper (Reference Edig@s RoleType code list).
Size	The maximum length of this information is 3 alphanumeric characters.
Applicability	This information is mandatory.
Dependence requirements	None.

4.3.3.12

APPLICATIONCONTEXT – CODINGSCHEME

ACTION	DESCRIPTION
Definition of element	The identification of a particular context that is significant to
	the recipient.
Description	The application context is used to identify a particular context (location, application, etc.) that is relevant to the recipient of the document.
	The codification scheme used for the coded identification is indicated by the coding scheme attribute and shall indicate the code "305" for an EIC code.
Size	The maximum length of an application context's identification is 16 alphanumeric characters.
	The maximum length of the coding scheme code is 3 alphanumeric characters.
Applicability	This information is dependent.
Dependence requirements	The information is only provided when there is bi lateral
	agreement between the parties.

230 4.3.4 RULES GOVERNING THE CONNECTION POINT CLASS

There may be as many connection points as required to provide all the requested or planned information.
 4.3.4.1 IDENTIFICATION – CODINGSCHEME

ACTION	DESCRIPTION
Definition of element	The identification of a connection point.
Description	The identification of a connection point for which the aggregated information concerns. The codification scheme used for the coded identification is indicated by the coding scheme attribute and shall indicate the code "305" for an EIC code or the code "ZSO" for a System Operator code.
Size	The maximum length of the connection point identification is 16 alphanumeric characters. The maximum length of the coding scheme is 3 alphanumeric characters.
Applicability	Both the connection point identification and the coding scheme are mandatory.
Dependence requirements	None.

233 4.3.5 RULES GOVERNING THE CHARACTERISTIC CLASS

234 There may be as many characteristics as required to provide all the requested or planned information.

235 4.3.5.1 SEQUENCE – CODINGSCHEME

	DESCRIPTION
Definition of element	The identification of a characteristic instance.
Description	The identification of specific instance of a Characteristic class for
	a given connection point.
Size	The maximum length of the characteristic identification is 6
	numeric characters.
Applicability	The characteristic identification is mandatory.
Dependence requirements	None.

236 **4.3.5.2**

ACTION	DESCRIPTION
Definition of element	Identification of the type of characteristic being reported.
Description	The type identifies the nature of the characteristic being reported.
	Refer to the Edigas QuantityNatureType codelist for the list of valid codes.
Size	The maximum length of the type is 3 alphanumeric characters.
Applicability	This information is mandatory.
Dependence requirements	None.

237 **4.3.5.3 MEASUREUNIT.CODE**

ACTION	DESCRIPTION
Definition of element	The unit of measure which is applied to the quantities in which
	the time series is expressed.
Description	The unit of measurement used for the quantities expressed
	within the time series.
	The following are the codes recommended for use:
	KW1 = Kilowatt-hour per hour (kWh/h)
	KW2 = Kilowatt-hour per day (kWh/d)
	KW3 = Kilowatt hour per cubic meter (kWh/m³)
	VPC = Vol %
	MOL = mole %
	GP = mg/m3
	CEL = °C
	BAR = bar or kPa
	(Reference Edig@s UnitOdMeasureType code list).
Size	The maximum length of this information is 3 alphanumeric
	characters.
Applicability	This information is mandatory.
Dependence requirements	None.

238 4.3.5.4 CURRENCY.CODE

ACTION	DESCRIPTION
Definition of element	The currency in which the price is expressed.
Description	This information defines the currency of the price within the time interval period. Refer to Edig@s CurrencyType Code list document for the valid list of currency codes.
Size	The maximum length of this information is 3 alphanumeric characters.
Applicability	This information is dependent.
Dependence requirements	This is only provided in the case where price information is provided in the Period class.

239 4.3.6 RULES GOVERNING THE PERIOD CLASS

- 240 There must always be a Period class to cover the quantities that are being reported.
- 241 **4.3.6.1 TIMEINTERVAL**

ACTION	DESCRIPTION
Definition of element	The start and end date and time of the time interval of the period in question.
Description	This information provides the start and end date and time of the period that is being reported.
Size	Refer to section 1.2 of the Edig@s General Guidelines for information on the attribute structure.
Applicability	This information is mandatory.
Dependence requirements	None.

242 4.3.6.2 DIRECTION.CODE

ACTION	DESCRIPTION
Definition of element	Identifies how the energy flow of the quantity has to be seen
	from the perspective of the System Operator's area.
Description	This identifies the direction of the energy flow.
	Permitted codes are:
	Z02 = Input
	Z03 = Output
	(Reference Edig@s GasDirection code list).
Size	The maximum length of this information is 3 alphanumeric
	characters.
Applicability	This information is mandatory.
Dependence requirements	None.

243 **4.3.6.3 QUANTITY.AMOUNT**

ACTION	DESCRIPTION
Definition of element	The quantity that is being reported.
Description	This information defines the quantity being reported for the characteristic in question. A decimal point value may be used to express values that are inferior to the defined unit of measurement. The decimal mark that separates the digits forming the integral part of a number from those forming the fractional part (ISO 6093) shall always be a period ("."). All quantities are non-signed values.
Size	The maximum length of this information is 17 numeric characters (decimal mark, if used, included). All leading zeros are to be suppressed. The number of decimal places identifying the fractional part of the quantity depends on local market rules.
Applicability	This information is mandatory.
Dependence requirements	None.

244 4.3.6.4 PRICE.AMOUNT

ACTION	DESCRIPTION
Definition of element	The price of the quantity that is being reported.
Description	The price that is being reported.
Size	The maximum length of this information is 17 numeric characters (decimal mark and sign, if used, included). All leading zeros are to be suppressed. The number of decimal places identifying the fractional part of the price is normally 2 digits but it depends on local market rules.
Applicability	This information is dependent.
Dependence requirements	This information is provided only when pricing information is relevant to the information in the Period class.

245 **4.3.7 REASON CLASS**

The Reason class shall provide any coded or textual information that is necessary to complete the characteristic description.

248 **4.3.7.1 CODE**

ACTION	DESCRIPTION
Definition of element	A code providing additional information for publication.
Description	The reason code provides the coded information that is for publication. As many reason elements as necessary may be used.
	Refer to the Edigas ReasonCodeType codelist for the list of valid codes
Size	The maximum length of this information is 3 alphanumeric characters.
Applicability	This information is dependent.
Dependence requirements	The information is provided as required .
TEVT	

249 4.3.7.2 TEXT

ACTION	DESCRIPTION
Definition of element	Textual explanation of the reason code.
Description	If the code does not provide all the information then the
	textual information may be provided.
Size	The maximum length of this information is 512 alphanumeric
	characters.
Applicability	This information is dependent.
Dependence requirements	Used only if the reason code is insufficient.

250 5 WEATHER FORCAST AND REALISATION PROCESS

- 251 The objective of this guide is to define a document to provide weather forecast and realisation data that
- 252 can be used as a general process.
- A Weather Document can enable the transmission of forecast and realisation information that is normally
- 254 sent from a weather analysis source.

260

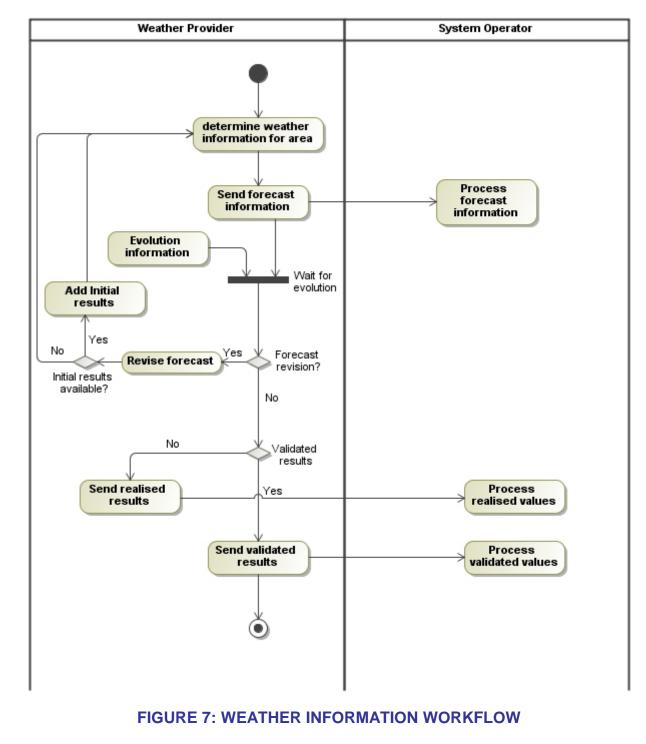
261

255 It may also be used to provide market participants with weather information whenever necessary.

256 5.1 FUNCTIONAL DEFINITION

The Weather Document is a general Edig@s message that can be used whenever weather forecast and realisation information is required.

259 **5.2 GENERAL WEATHER INFORMATION WORKFLOW.**



- 262 The Weather Provider determines the weather forecast for a designated area. This is then sent to the
- 263 System Operator who processes the information as required.
- 264 The Weather Provider then waits for an evolution to the weather information to occur.
- 265 An evolution could be266 A change in th

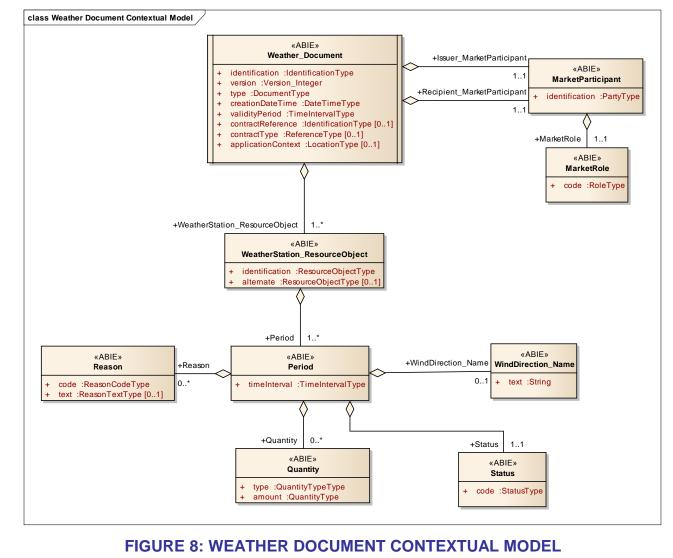
267

268

269

- A change in the forecast where a new revision has to be sent.
- An evolution of the forecast during the day where some results are already available.
- The end of day where the realised results are available
- The end of day validated results.
- Whenever any of these events occur the Weather Provider sends the resulting information to the SystemOperator.
- The Weather Document may be used to send information to a market participant that is normally not provided in the general day to day messages.
- 274 The information that is required may be agreed for systematic periodic transmission or on a one off basis.
- 275 The Weather Provider, based on previous agreement, will assemble the required information together in
- a Weather Document. The information is assembled at the connection point level and the characteristics requested.
- 278 Once assembled, the Weather Document is transmitter to the Recipient.
- 279 On reception, the Recipient verifies if the information in the document is usable and if it is, transmits a 280 positive acknowledgement to the Originator. This terminates the weather process.
- 281 If the information cannot be used the recipient transmits a negative acknowledgement to the Originator.
- 282 The Originator resolves the inconsistencies and retransmits the Weather Document to the Recipient.

283 5.3 CONTEXTUAL MODEL FOR THE WEATHER DOCUMENT (WETHER)



286 5.3.1 INFORMATION MODEL STRUCTURE

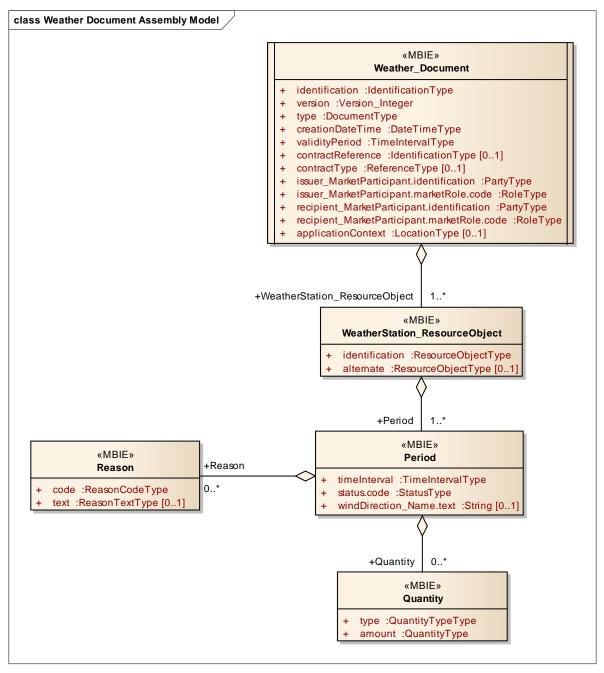




FIGURE 9: WEATHER DOCUMENT INFORMATION MODEL

289 5.3.2 INFORMATION MODEL DESCRIPTION

290 5.3.3 RULES GOVERNING THE WEATHER DOCUMENT CLASS

- A document is uniquely identified by:
- The identification of the document
- The issuer identification
- The identification of the version.
- 295 5.3.3.1 IDENTIFICATION

ACTION	DESCRIPTION
Definition of element	Identification of the document describing the Weather Document.
Description	A Weather Document must have a unique identification assigned by the issuer of the document to be sent to a recipient for a given validity period. The issuer must guarantee that this identification is unique over time.
Size	The identification of a Weather Document may not exceed 35 alphanumeric characters.
Applicability	This information is mandatory.
Dependence requirements	None.
VERSION	

296 **5.3.3.2**

ACTION	DESCRIPTION
Definition of element	Version of the document being sent.
Description	The document version is used to identify a given version of a Weather Document. The first version number for a given document identification shall normally be 1. The document version number must be incremented for each retransmission of a document that contains changes to the previous version. The receiving system shall only accept a document with a version number which is greater than the previous version number of the same document.
Size	A version number may not exceed 3 numeric characters.
Applicability	This information is dependent.
Dependence requirements	This depends on local market rules.

297

5.3.3.3 TYPE

ACTION	DESCRIPTION
Definition of element	The type of the document being sent.
Description	This identifies the type of Weather Document that is being sent.
	The following types of Weather Document are permitted: AMK = Weather forecast document AML = Weather results document.
	(Reference Edig@s code list 6063).
Size	A type may not exceed 3 alphanumeric characters.
Applicability	This information is mandatory.
Dependence requirements	None.

298 **5.3.3.4 CREATIONDATETIME**

ACTION	DESCRIPTION
Definition of element	Date and time of the creation of the document.
Description	The date and time that the document was prepared for
	transmission by the application of the issuer.
Size	Refer to section 1.2 of the Edig@s General Guidelines for
	information on the attribute structure.
Applicability	This information is mandatory.
Dependence requirements	None.
5.3.3.5 VALIDITYPERIOD	

299

ACTION	DESCRIPTION
Definition of element	The start and end date and time of the period of validity covered in the document.
Description	This information provides the start and end date and time of the period of validity of the document.
Size	Refer to section 1.2 of the Edig@s General Guidelines for information on the attribute structure.
Applicability	This information is dependent.
Dependence requirements	This information is provided where the document being reported has a validity period

300

301

5.3.3.6 CONTRACTREFERENCE

ACTION	DESCRIPTION
Definition of element	Identification of the contract reference that governs the document contents.
Description	The contract reference identifies the contract under which the conditions of the content and transmission of the document have been agreed.
Size	The maximum length of the contract reference identification is 35 alphanumeric characters.
Applicability	This information is dependent.
Dependence requirements	This information is normally not required for a Weather Document.

5.3.3.7 CONTRACTTYPE

ACTION	DESCRIPTION
Definition of element	Identification of the type of contract covering the document.
Description	The contract type identifies the nature of the contract defined in the document.
	Refer to the Edigas 1153 codelist for the list of valid codes.
Size	The maximum length of the contract type is 3 alphanumeric
	characters.
Applicability	This information is dependent.
Dependence requirements	This information is normally not required for a Weather
	Document.

302 5.3.3.8 ISSUER_MARKETPARTICIPANT.IDENTIFICATION – CODINGSCHEME

ACTION	DESCRIPTION
Definition of element	Identification of the party who issued the Weather Document.
Description	The issuer of the Weather Document is identified by a unique coded identification. This code identifies the party that is the "owner" of the information being transmitted in the document. The codification scheme used for the coded identification is indicated by the coding scheme attribute and shall indicate the code "305" for an EIC code.
Size	The maximum length of a sender's identification is 16 alphanumeric characters. The maximum length of the coding scheme code is 3 alphanumeric characters.
Applicability	Both the identification and the coding scheme are mandatory.
Dependence requirements	None.

303 5.3.3.9 ISSUER_MARKETPARTICIPANT.MARKETROLE.CODE

ACTION	DESCRIPTION
Definition of element	Identification of the role that the party that issued the Weather Document is playing.
Description	The role being played by the issuer of the document for this transmission. The following role is permitted: ZUH = Weather Provider. (Reference Edig@s code list 3035).
Size	The maximum length of this information is 3 alphanumeric characters.
Applicability	This information is mandatory.
Dependence requirements	None.

304 5.3.3.10RECIPIENT_MARKETPARTICIPANT.IDENTIFICATION – CODINGSCHEME

ACTION	DESCRIPTION
Definition of element	Identification of the party receiving the Weather Document
Description	The party receiving the Weather Document is identified by a unique coded identification. The codification scheme used for the coded identification is indicated by the coding scheme attribute and shall indicate the code "305" for an EIC code.
Size	The maximum length of a recipient's identification is 16 alphanumeric characters. The maximum length of the coding scheme code is 3 alphanumeric characters.
Applicability	Both the identification and the coding scheme are mandatory.
Dependence requirements	None.

305 5.3.3.11RECIPIENT_MARKETPARTICIPANT.MARKETROLE.CODE

ACTION	DESCRIPTION
Definition of element	Identification of the role that the recipient is playing.
Description	The role being played by the recipient for this transmission. The following roles are permitted: ZSO = System Operator ZSH = Shipper. (Reference Edig@s code list 3035).
Size	The maximum length of this information is 3 alphanumeric characters.
Applicability	This information is mandatory.
Dependence requirements	None

Dependence requirements | None.

306

5.3.3.12 APPLICATIONCONTEXT – CODINGSCHEME

ACTION	DESCRIPTION
Definition of element	The identification of a particular context that is significant to the recipient.
Description	The application context is used to identify a particular context (location, application, etc.) that is relevant to the recipient of the document. The codification scheme used for the coded identification is indicated by the coding scheme attribute and shall indicate the code "305" for an EIC code.
Size	The maximum length of an application context's identification is 16 alphanumeric characters. The maximum length of the coding scheme code is 3 alphanumeric characters.
Applicability	This information is dependent.
Dependence requirements	The information is only provided when there is bi laterial agreement between the parties.

307 5.3.4 RULES GOVERNING THE WEATHER STATION RESOURCE OBJECT CLASS

- 308 There may be as many Weather Station Resource Object classes as required to provide all the forecast or
- 309 results information.
- 310 **5.3.4.1 IDENTIFICATION CODINGSCHEME**

ACTION	DESCRIPTION
Definition of element	The identification of a weather station.
Description	The identification of a weather station for which the information is being provided. The codification scheme used for the coded identification is indicated by the coding scheme attribute and shall indicate the code "305" for an EIC code or the code "ZSO" for a System Operator code.
Size	The maximum length of the weather station identification is 16 alphanumeric characters. The maximum length of the coding scheme is 3 alphanumeric characters
Applicability	Both the weather station identification and the coding scheme are mandatory
Dependence requiremente	Nono

Dependence requirements None.

311 **5.3.4.2** ALTERNATE_RESOURCEOBJECT – CODINGSCHEME

ACTION	DESCRIPTION
Definition of element	The identification of a weather station that is acting in the place of the main weather station.
Description	The identification of a weather station replaced a main station and provides information in the place of that station. The codification scheme used for the coded identification is indicated by the coding scheme attribute and shall indicate the code "305" for an EIC code or the code "ZSO" for a System Operator code.
Size	The maximum length of the replacing station identification is 16 alphanumeric characters. The maximum length of the coding scheme is 3 alphanumeric characters
Applicability	Both the replacing station identification and the coding scheme are dependant
Dependence requirements	This information is only provided if the main weather station cannot provide information and it acts as its replacement.

312 5.3.5 RULES GOVERNING THE PERIOD CLASS

- The main characteristics are optional to enable no value to be provided if there is none available. If a weather station has no information available then an appropriate status should be given.
- 315 **5.3.5.1 TIMEINTERVAL**

ACTION	DESCRIPTION
Definition of element	The time interval relevant to the information being provided.
Description	The start and end date and times that the associated value
	information concerns.
Size	Refer to section 1.2 of the Edig@s General Guidelines for
	information on the attribute structure.
Applicability	This information is mandatory.
Dependence requirements	None.

316 **5.3.5.2 WINDDIRECTION_NAME.TEXT**

ACTION	DESCRIPTION	
Definition of element	The wind direction being reported.	
Description	This information defines the wind direction expressed in the direction of the magnetic compass rose.	
Size	The maximum length of this information is up to 35 characters.	
Applicability	This information is dependent.	
Dependence requirements	This information is provided only if available.	

317 **5.3.5.3 STATUS.CODE**

ACTION	DESCRIPTION			
Definition of element	The status of the weather information provided.			
Description	This information provides the status of the weather informatio provided for the time interval being reported. Only one of the following status values are permitted: In the weather forecast notice (document type AMK): 03G = Forecast – estimated value In the weather results notice (document type AML): 04G = Realised – Provisional value 05G = Validated – Definitive value (Reference Edig@s Status code list).			
Size	The maximum length of this information is 3 alphanumeric characters.			
Applicability	This information is mandatory.			
Dependence requirements	None.			

318 **5.3.6 RULES GOVERNING THE QUANTITY CLASS**

319As many quantity classes as are required to provide the weather information are provided. If320there is no information this class is not provided and the Reason class provides the justification321information.

322 **5.3.6.1 TYPE**

ACTION	DESCRIPTION			
Definition of element	The identification of the type of quantity concerning the weather information.			
Description	This identifies the type of quantity for which the weather information is being defined. Permitted codes are: ZXP = Windspeed expressed in meters per second (msc). TC = Temperature expressed in degrees celcius ZXQ = Minimum temperature expressed in degrees celcius ZXR = Maximum temperature expressed in degrees celcius ZXS = Cloudiness expressed in Okta units ZXU = Index of confidence ZXV = Solar irradiance. (Reference Edig@s QuantityTypeType code list).			
Size	The maximum length of this information is 3 alphanumeric characters.			
Applicability	This information is mandatory.			
Dependence requirements	None.			

323 **5.3.6.2 AMOUNT**

ACTION	DESCRIPTION			
Definition of element	The quantity that is being reported.			
Description	 This information defines the quantity being reported for the characteristic in question. A decimal point value may be used to express values that are inferior to the defined unit of measurement. The decimal mark that separates the digits forming the integr part of a number from those forming the fractional part (ISO 6093) shall always be a period ("."). All quantities are non-signed values. 			
Size	The maximum length of this information is 17 numeric characters (decimal mark, if used, included). All leading zeros are to be suppressed. The number of decimal places identifying the fractional part of the quantity depends on local market rules.			
Applicability	This information is mandatory.			
Dependence requirements	None.			

324 **5.3.7 REASON CLASS**

- 325 The Reason class shall provide any coded or textual information that is necessary to completely describe
- 326 the weather conditions.
- 327 **5.3.7.1 CODE**

ACTION	DESCRIPTION		
Definition of element	A code providing additional information.		
Description	The reason code provides coded additional information. As many reason elements as necessary may be used. Refer to the Edigas ReasonCodeType codelist for the list of valid codes		
Size	The maximum length of this information is 3 alphanumeric characters.		
Applicability	This information is dependent.		
Dependence requirements	The information is provided as required.		

328 **5.3.7.2 TEXT**

ACTION	DESCRIPTION		
Definition of element	Textual explanation of the reason code.		
Description	If the code does not provide all the information.		
Size	The maximum length of this information is 512 alphanumeric characters.		
Applicability	This information is dependent.		
Dependence requirements	Used only if the reason code is insufficient.		

329

330 6 DOCUMENT CHANGE LOG

Package	Version	Date	Description
5.0	1	2013-07-03	Initial release
5.1	2	2013-12-19	Modified to ensure the alignment of all names in the models.

331